



GHOST TREELESS SADDLES

The saddle that isn't there

GHOST allows your horse to move every limb without limitations The base and panels protect his back and help the rider to sit aligned without force. The seat is soft with a fairly narrow twist. The spot you sit on is weight bearing, the front and rear of the saddle follow the motion of your horse



Put the GHOST on your horse. Check the wither clearance and notice the shoulder can move below the front of the panel

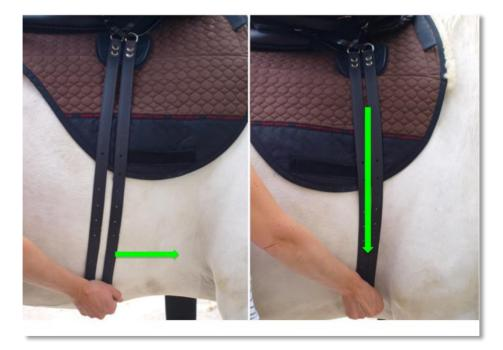




The girth straps are on a sliding V. You can easily change the position of the girth straps and adapt the saddle to the conformation of your horse



When the saddle is at the correct spot, move the girth straps to the natural position (about a hand behind the front legs) until the girth straps hang down vertically





Fasten the girth, but not too tight - use a girth long enough to have the buckles above the elbows



For sensitive horses, GHOST carries girth strap protectors






When you are mounted, you can still lift the front of the saddle. This allows your horse to move freely



Check the wither clearance. Just a few fingers is enough. The saddle will adapt to the conformation of the horse. In exceptional cases, contact your dealer for advice





You should also be able to lift the rear part of the GHOST when you're in the saddle



Do NOT sit on the cantle of your GHOST





The panels of the GHOT can be moved around a bit. Start with a gap of around 4cm or 1.5". Don't go so narrow as to eliminate the spine clearance or so wide as to allow the base to contact the spine. If you narrow the front, you will lift the front of the saddle and vice versa. Experiment to find out what works best for your horse. They can also be shimmed. Always contact your dealer for advice when you feel uncertain.



Note that the channel between the panels will automatically widen when you put the saddle on a table-top horse.

The panels should rest on the long muscle that runs parallel to the spine and not on the ribs





The smart design of the GHOST allows the same saddle to fit on a wide variety of horses



You can easily change the style of your GHOST Seats can be exchanged in minutes (as long as it's the same size as the base) Your hacking saddle will be become a stylish dressage model

Watch the "how to" video on www.GhostSaddle.com



www.GhostSaddle.com

